CMB GLOBAL LUX DETTE EMERGENTE USD



Key Data

Net Asset Value as of 31.07.2024 \$ 807,67

Total net assets \$ 10,10m

Reference currency USD (\$)

FUND DATA

Fund under Luxembourg Law Bloomberg Ticker CMBIMDI LX

ISIN code LU1248401470

Recommended investment horizon Minimum 5 years

Profit allocation Yearly distribution

Date of last distribution 10 June 2024

Amount distributed 28,09 €

NAV Frequency Daily

Ongoing charges 1,68%

Subscription and redemption conditions

Orders are centralised every working day in Monaco at CMB Monaco at 11.00am, and executed based on the net asset value of that day. Commissions: subscriptions 5,0%, value date T+2, redemptions 0,7% value date T+2

Inception date 24 July 2015

Depository Bank

CMB Monaco 17, avenue des Spélugues Principauté de Monaco

Net Asset Value publication mode

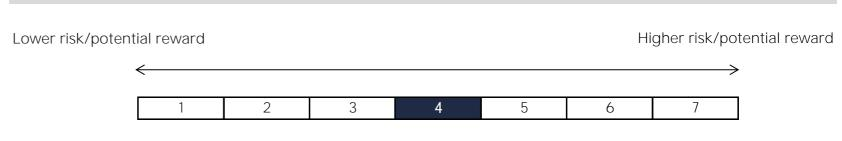
Published in the "Journal de Monaco" and Idisplayed at CMB Monaco headquarters and in CMB Monaco branches. Our funds' net asset values are regularly published and updated on the website www.cmb.mc

INVESTMENT UNIVERSE AND PHILOSOPHY

The fund GLOBAL LUX DETTE EMERGENTE (USD) is a feeder fund that invests mainly in the fund Neuberger Berman Emerging Market Debt Blend Fund (the master fund). The master fund invests in sovereign and private issuer bonds issued in emerging market countries and denominated either in hard currency or in local currency. The investments denominated in hard currency refer to investments in USD, EUR, GBP, YEN and CHF. The average rating is "Investment Grade". The target allocation for emerging market bonds is 50% sovereign bonds, 25% private issuer bonds in hard currency and 25% sovereign bonds in hard currency. The fund is hedged against the US dollar.

The management is discretionary with a selection process that starts from a macroeconomic analysis and finishes with the stock choices ("Bottom-up"). The fund is diversified across strategies and geographies as well as in terms of the number of positions.

RISK PROFILE



The risk indicator, based on past volatility, cannot cover all types of risks to which the fund may be exposed. It is possible that the past data used does not constitute a reliable indication of the future risk profile. The category associated with this fund is not a guarantee and can evolve with time. The lowest category is not synonymous with a "riskless" investment.

PERFORMANCE

COMPARABLE FUNDS - (125) UNIVERSE AVERAGE

FUND QUARTILE IN UNIVERSE



Past performance is not a guarantee of future performance, nor is it constant with time and does not constitute in any case a guarantee of future performance.

CUMULATIVE PERFORMANCE	1 month	1 year	3 years	3y (ann.)	5 years	5y (ann.)
FUND (net)	1,84%	3,87%	-8,48%	-2,91%	-6,60%	-1,36%
YEARLY PERFORMANCE	2024	2023	2022	2021	2020	2019
FUND (net)	1,00%	10,96%	-14,86%	-6,48%	2,79%	12,41%

8,78%

-10,74%

-2,87%

5,51%

CMB GLOBAL LUX DETTE EMERGENTE USD



July 2024

FUND MANAGEMENT COMPANY

Mediobanca Management Comp. SA 2 Boulevard de la Foire L-1528 Luxembourg

FUND MANAGER

NEUBERGER BERMAN

SUSTAINABILITY RATING











The rating is expressed as 1 to 5 "globes," whereby a higher number of globes indicates that the portfolio has lower ESG Risk. The number of globes a fund receives is determined relative to other funds in the same Morningstar Global

DISCLAIMER

The information contained in this
document has as objective to inform the
subscriber. This document is not
intended as investment advice. No
information or statements in this
document should be considered as a
recommendation. The funds under
Monegasque law as well as the SICAV
under Luxembourg law are exclusively
distributed by CMB Monaco. Copies of
this document and the complete
prospectus can be obtained for free from
CMB Monaco and CMG Monaco as well
as from the website www.cmb.mc.

SECTOR ALLOCATION **COUNTRY ALLOCATION** ■FUND (net) ■BENCHMARK ■ FUND (net) ■ BENCHMARK Other Other Metals & Mining Brazil TMT Turkey Utilities India Industrial China Consumer Malaysia Oil & Gas Poland South africa Quasi Sovereign

Colombia

Indonesia

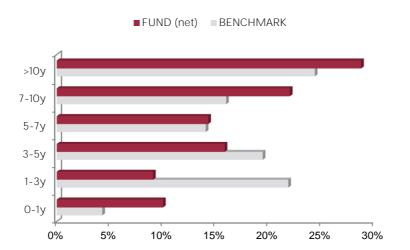
Mexico

MATURITY ALLOCATION

Financials

Corporates

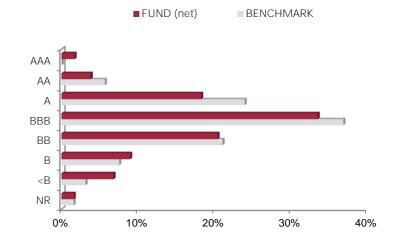
Sovereign



20% 30% 40% 50%

60%

70% 80%



20%

RATING ALLOCATION

40%

50%

RISK INDICATORS

TOP 10 POSITIONS OF 534	ļ
-------------------------	---

NAME	WEIGHT
INDONESIA (REPUBLIC OF)	5,5%
SOUTH AFRICA (REPUBLIC OF	5,0%
POLAND (REPUBLIC OF)	4,5%
COLOMBIA (REPUBLIC OF)	4,2%
MALAYSIA (GOVERNMENT)	4,0%
MEXICO (UNITED MEXICAN ST	4,0%
CZECH REPUBLIC	2,8%
ROMANIA (REPUBLIC OF)	2,5%
CHINA PEOPLES REPUBLIC OF	2,4%
HUNGARY (GOVERNMENT)	2,0%
Total	37,0%

MANAGEMENT COMMENT AS OF JANUARY 2024

The Neuberger Berman Emerging Market Debt Blend Fund exceeded its index in April 2024. The overweight in hard currencies and underweight in corporate bonds were beneficial. Allocations in Argentina, Ecuador, and Venezuela contributed positively, while South Africa and a local telecommunications company were unfavorable.

In the corporate sector, positions in Chile and China were advantageous. Conversely, Saudi Arabia and a Singaporean airline were unfavorable. Local currencies had a negative return, with excess duration positions negatively impacting results. Risk management was a priority, with an adjustment to a neutral position in local currency and an increase in the CDX.EM position. Risk reductions included adjustments in positions in Argentina, Ecuador, Mongolia, Romania, Serbia, and Paraguay. South Africa was overweight due to electoral concerns.

The outlook for emerging market debt is positive, despite short-term risks related to US rates and geopolitical risks. The asset class should benefit from attractive real yields and appreciation of emerging market currencies. Sovereign default risks are limited, and high-yield corporate default risks should decrease. Valuations have become relatively expensive in some parts of the asset class, but opportunities remain, particularly in the high-yield space. The main risks are an acceleration of inflation or a return to a protectionist policy in the US.