

Higher risk/potential reward

### February 2023

### Key Data

*Net Asset Value as of 28.02.2023 \$ 6 483,55 (R), \$ 104 484,58 (I)* 

Total net assets \$ 245,29m Reference currency

US Dollar (\$)

## FUND DATA

### Fund under Monegasque Law

Bloomberg Ticker MONCTUS MN

ISIN code MC0010000206, MC0010001121 (Inst. Min. 5M)

Indice de référence Libor USD 3-month capitalised

Recommended investment horizon Minimum 3 months

Profit allocation

Capitalisation NAV Frequency Dailv

## Ongoing charges (max)

0,62%/0,47% (Inst.) out of which 0,5% / 0,35% (Inst.)management fee

### Subscription and redemption conditions

Orders are centralised every working day in Monaco at CMB Monaco at 11.00am, and executed based on the net asset value of that day. Commissions: subscriptions nil, value date T+1; redemptions nil, value date T+1

### Inception date

14 April 2006

### Depository Bank

*CMB Monaco 23, avenue de la Costa Principauté de Monaco* 

### Net Asset Value publication mode

Published in the "Journal de Monaco" and Idisplayed at CMB Monaco headquarters and in CMB Monaco branches. Our funds' net asset values are regularly published and updated on the website www.cmb.mc

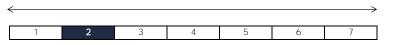
### INVESTMENT UNIVERSE AND PHILOSOPHY

The fund **MONACO COURT TERME USD** invests in short term bonds or interest rate products with a maximum weighted average residual life of 18 months and an average rating of Investment Grade.

The management is discretionary and conviction based with weak interest rate and credit sensitivities and a strong diversification across issuers and sectors.

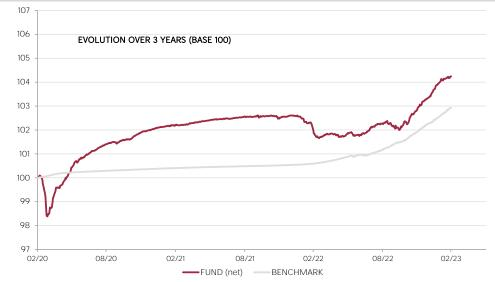
### **RISK PROFILE**

Lower risk/potential reward



The risk indicator, based on past volatility, cannot cover all types of risks to which the fund may be exposed. It is possible that the past data used does not constitute a reliable indication of the future risk profile. The category associated with this fund is not a guarantee and can evolve with time. The lowest category is not synonymous with a "riskless" investment.

### PERFORMANCE



Past performance is not a guarantee of future performance, nor is it constant with time and does not constitute in any case a guarantee of future performance.

CUMULATIVE PERFORMANCE	1 month	1 year	3 years	3y (ann.)	5 years	5y (ann.)
FUND (net)	0,20%	2,22%	4,24%	1,40%	10,02%	1,93%
BENCHMARK	0,33%	2,32%	2,93%	0,97%	7,88%	1,53%
YEARLY PERFORMANCE	2023	2022	2021	2020	2019	2018
FUND (net)	0,86%	0,73%	0,56%	2,20%	3,39%	2,06%
BENCHMARK	0,64%	1,73%	0,16%	0,66%	2,39%	2,38%
COMPARABLE FUNDS - (27)						
UNIVERSE AVERAGE			-0,19%	2,09%	3,46%	0,99%
FUND QUARTILE IN UNIVERSE			1	2	2	1

# MONACO COURT TERME USD

CNB MONACO MEDIOBANCA GROUP

February 2023

### FUND MANAGEMENT COMPANY

*CMG Monaco SAM 23, avenue de la Costa Principauté de Monaco* 

### FUND MANAGER



David Lasser CMG

### SUSTAINABILITY RATING

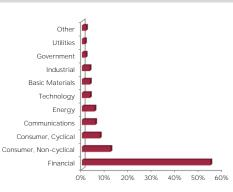


The rating is expressed as 1 to 5 "globes," whereby a higher number of globes indicates that the portfolio has lower ESG Risk. The number of globes a fund receives is determined relative to other funds in the same Morningstar Global Category.

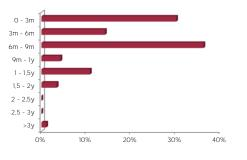
### DISCLAIMER

The information contained in this document has as objective to inform the subscriber. This document is not intended as investment advice. No information or statements in this document should be considered as a recommendation. The funds under Monegasque law as well as the SICAV under Luxembourg law are exclusively distributed by CMB Monaco. Copies of this document and the complete prospectus can be obtained for free from CMB Monaco and CMG Monaco as well as from the website www.cmb.mc.

### SECTOR ALLOCATION



### MATURITY ALLOCATION



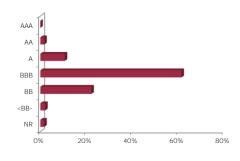
## RISK INDICATORS

METRICS	INDICATORS		
Interest Rate Sensitivity	0,53%		
Credit Sensitivity	0,54%		
Average Rating	BBB		
Yield	5,94%		
Fund Volatility	0,52%		
Maturity (except futures)	7 months		

#### Other lapar Australia Canada Switzerland Great Britain Germany Italv Netherlands France United States 5% 10% 15% 20% 25% 30% 0%

COUNTRY ALLOCATION

RATING ALLOCATION



### TOP 10 POSITIONS OF 84

NAME	WEIGHT		
ING BANK NV	3,1%		
AMP GROUP FINANC	2,9%		
MEDIOBANCA SPA	2,9%		
NOOR SUKUK	2,8%		
JEFFERIES GROUP	2,8%		
DP WORLD CRESCEN	2,8%		
COMMERZBANK AG	2,8%		
ZF NA CAPITAL	2,7%		
SPRINT CORP	2,6%		
ANTARES HOLDINGS	2,5%		
Total	27,8%		

### MANAGEMENT COMMENT

The US 2 year sovereign rate got +4.82% after a rebound of +0.61%. US inflation excluding food and energy in January came out at 5.4% above expectations of 4.9%. The FED is talking about fighting inflation in a resilient macroeconomic context. Rate expectations have been revised upwards and for an extended period. As a result, the credit market evolved in a mixed way over the month. The performance of the month is linked to the carry (+5.80% annual gross). The strategy applied in the fund is to invest in good quality bonds with longest maturities.