MONACO CORPORATE BOND



February 2023

Key Data

Net Asset Value as of 28.02.2023 1 346,25 €

Total net assets

103.54 m€

Reference currency

Euro (€)

FUND DATA

Fund under Monegasque Law Bloomberg Ticker

MONCBEU MN

ISIN code

MC0010000487

Benchmark

85% ICE BoFAML EMU Corporate 1-10 years 15% ESTR

Recommended Investment horizon

Minimum 3 years

Profit allocation

Capitalisation

NAV Frequency

Daily

Ongoing charges 1,12%

out of which 1,00% management fee Performance fees can be levied, the calculation method can be seen on the prospectus

Subscription and redemption conditions

Orders are centralised every working day in Monaco at CMB Monaco at 11.00am, and executed based on the net asset value of that day. Commissions: subscriptions 0,7%, value date T+2; redemptions 0,7% value date T+2

Inception date

04 August 2008

Depository Bank

CMB Monaco 23, avenue de la Costa Principauté de Monaco

Net Asset Value publication mode

Published in the "Journal de Monaco" and Idisplayed at CMB Monaco headquarters and in CMB Monaco branches. Our funds' net asset values are regularly published and updated on the website www.cmb.mc

INVESTMENT UNIVERSE AND PHILOSOPHY

The fund MONACO CORPORATE BOND EURO invests mainly in private issuer "Investment Grade" bonds denominated in euro

The management is discretionary and conviction based and the fund is diversified across sectors, ratings, interest rate sensitivities and seniorities.

RISK PROFILE

Lower risk/potential reward Higher risk/potential reward



The risk indicator, based on past volatility, cannot cover all types of risks to which the fund may be exposed. It is possible that the past data used does not constitute a reliable indication of the future risk profile. The category associated with this fund is not a guarantee and can evolve with time. The lowest category is not synonymous with a "riskless" investment.

PERFORMANCE 109 **EVOLUTION OVER 3 YEARS (BASE 100)** 107 105 103 101 99 97 95 93 91 89 87 02/22 02/20 08/20 02/21 08/21 08/22 02/23 FUND (net) -BENCHMARK

Past performance is not a guarantee of future performance, nor is it constant with time and does not constitute in any case a guarantee of future performance.

CUMULATIVE PERFORMANCE	1 month	1 year	3 years	3y (ann.)	5 years	5y (ann.)
FUND (net)	-0,70%	-7,36%	-8,40%	-2,88%	-8,12%	-1,68%
BENCHMARK	-1,08%	-7,48%	-9,64%	-3,32%	-5,79%	-1,19%
YEARLY PERFORMANCE	2023	2022	2021	2020	2019	2018
FUND (net)	1,03%	-11,45%	0,76%	1,38%	5,34%	-4,42%
BENCHMARK	0,48%	-10,63%	-0,62%	1,66%	4,65%	-0,97%
COMPARABLE FUNDS - (131)						
UNIVERSE AVERAGE			-1,10%	2,34%	5,68%	-2,23%
FUND QUARTILE IN UNIVERSE			1	3	3	4

MONACO CORPORATE BOND



February 2023

FUND MANAGEMENT COMPANY

CMG Monaco SAM 23, avenue de la Costa Principauté de Monaco

FUND MANAGER



Cyril lafrate CMG

SUSTAINABILITY RATING











M RNINGSTAR

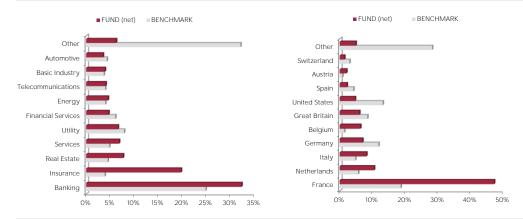
The rating is expressed as 1 to 5 "globes," whereby a higher number of globes indicates that the portfolio has lower ESG Risk. The number of globes a fund receives is determined relative to other funds in the same Morningstar Global

DISCLAIMER

The information contained in this document has as objective to inform the subscriber. This document is not intended as investment advice. No information or statements in this document should be considered as a recommendation. The funds under Monegasque law as well as the SICAV under Luxembourg law are exclusively distributed by CMB Monaco. Copies of this document and the complete prospectus can be obtained for free from CMB Monaco and CMG Monaco as well as from the website www.cmb.mc.

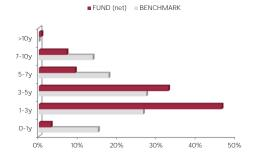
The index data ICE BoFAML EMU
Corporate 1-10 years is the property of
ICE Data Indices, LLC, its affiliates ("ICE
Data") and/or its Third Party Suppliers
and has been licensed for use by CMB
Monaco. ICE Data and its Third Party
Suppliers accept no liability in connection
with its use. See prospectus for a full
copy of the Disclaimer.

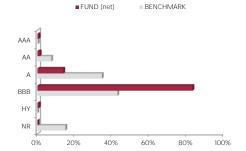
SECTOR ALLOCATION COUNTRY ALLOCATION



MATURITY ALLOCATION

RATING ALLOCATION





RISK INDICATOR

METRICS	INDICATORS			
Interest Rate Sensitivity	2,74%			
Average Rating	BBB			
Yield	5,13%			
Fund Volatility	3,41%			
Maturity (except futures)	4,58			

TOP 10 POSITIONS OF 164

NAME	WEIGHT		
BANQ FED CRD MUT	1,9%		
CNP ASSURANCES	1,8%		
VAN LANSCHOT	1,8%		
AXA SA	1,7%		
ARVAL SERVICE LE	1,7%		
SOFINA SA	1,6%		
COOPERATIEVE RAB	1,6%		
BNP PARIBAS	1,6%		
BANQ FED CRD MUT	1,5%		
QUADIENT	1,4%		
Total	16,6%		

MANAGEMENT COMMENT

Spreads continued to tighten at the beginning of February to 73bp (from 87bp at the beginning of the year) and finally closed the month at 80bp (-3bp compared to the end of January). The German 10 year rate continued to rise and ended the month at 2.65%

After the strong rally of January, we turn the page on February on a less positive note. Premiums proved resilient but the rise in rates wiped out almost all the gains of the first month of the year (total return of the ER00 index -1.44% in February vs +2% in January). The resilience of the economy, labour market figures and the level of inflation are pushing the ECB to maintain a hawkish stance. The ECB terminal rate is raised by most analysts to around 4% from 3.25% previously. Primary market activity has slowed down compared to January but remains within the historical average for the period. New issue premiums are less generous, reflecting continued strong demand.

We participated in the launches of BIL's new Tier 2 issue and Julius Baer's new AT1. We initiated a position in a slope product. The fund continues to benefit from its under-exposure to rising interest rates.