CMB GLOBAL LUX CORPORATE BOND



July 2020

Key Data

Net Asset Value as of 03.07.2020 991,15 €

Total net assets

37,62 m€

Reference currency

Euro (€)

FUND DATA

Fund under Luxembourg Law Bloomberg Ticker CMBIMCA LX

ISIN code

LU1248400076

Benchmark

15% Eonia

85% ICE BoFAML EMU Corporate 1-10 years

Recommended investment horizon

Minimum 3 years

Profit allocation

Capitalisation

NAV Frequency

Management commission

Daily

1,50% Subscription and redemption conditions

Orders are centralised every working day in Monaco at Compagnie Monégasque de Banque at 11.00am, and executed based on the net asset value of that day. Commissions: subscriptions 5,0%, value date T+2; redemptions 0,5% value date T+2

Inception date

24 July 2015

Depositary Bank

Compagnie Monégasque de Banque SAM

23, avenue de la Costa

Net Asset Value publication mode

Published in the "Journal de Monaco" and displayed at the CMB headquarters and in CMB branches. Our funds' net asset values are regularly published and updated on the website www.cmb.mc

INVESTMENT UNIVERSE AND PHILOSOPHY

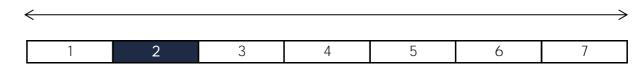
The fund GLOBAL LUX CORPORATE invests mainly in private issuer "Investment Grade" bonds denominated in euro.

The management is discretionary and conviction based and the fund is diversified across sectors, ratings, interest rate sensitivities and seniorities.

RISK PROFILE

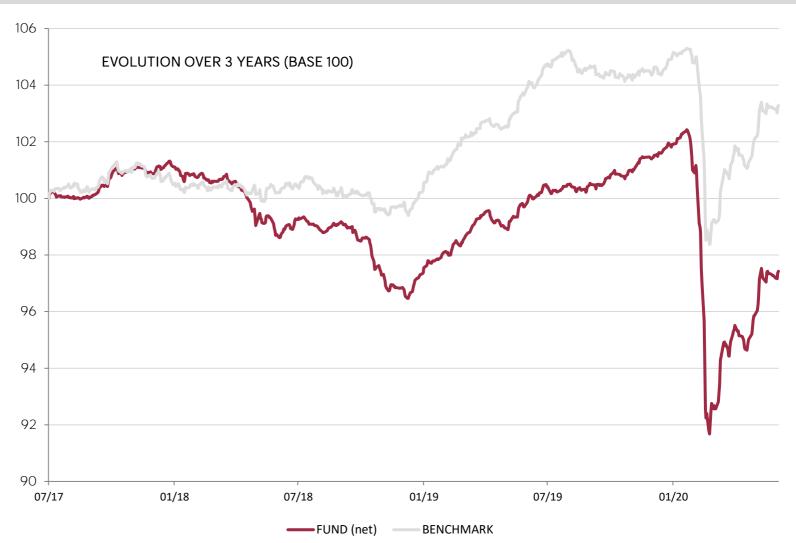
Lower risk/potential reward

Higher risk/potential reward



The risk indicator, based on past volatility, cannot cover all types of risks to which the fund may be exposed. It is possible that the past data used does not constitute a reliable indication of the future risk profile. The category associated with this fund is not a guarantee and can evolve with time. The lowest category is not synonymous with a "riskless" investment.

PERFORMANCE



Past performance is not a guarantee of future performance, nor is it constant with time and does not constitute in any case a guarantee of future performance.

5						
CUMULATIVE PERFORMANCE	1 month	1 year	3 years	3y (ann.)	5 years	5y (ann.)
FUND (net)	0,21%	-2,98%	-2,58%	-0,87%		
BENCHMARK	0,13%	-1,41%	3,28%	1,08%		
YEARLY PERFORMANCE	2020	2019	2018	2017	2016	2015
FUND (net)	-3,93%	4,71%	-3,99%	3,99%	1,53%	-2,81%
BENCHMARK	-1,04%	4,65%	-0,97%	1,91%	3,57%	0,06%
COMPARABLE FUNDS - (168)						
UNIVERSE AVERAGE		3,36%	-2,23%	2,62%		
FUND QUARTILE IN UNIVERSE		3	4	1		

CMB GLOBAL LUX CORPORATE BOND



July 2020

FUND MANAGEMENT COMPANY

Luxcellence Management Company 5 Allée Scheffer L5220 Luxembourg

FUND MANAGER



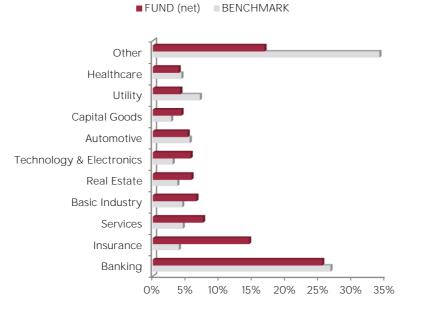
Cyril lafrate CMG

DISCLAIMER

The information contained in this document has as objective to inform the subscriber. This document is not intended as investment advice. No information or statements in this document should be considered as a recommendation. The funds under Monegasque law as well as the SICAV under Luxembourg law are exclusively distributed by Compagnie Monégasque de Banque (CMB). Copies of this document and the complete prospectus can be obtained for free from Compagnie Monégasque de Banque (CMB) and Compagnie Monégasque de Gestion (CMG) as well as from the website www.cmb.mc.

The index data of ICE BoFAML EMU
Corporate 1-10 years referenced herein is
the property of ICE Data Indices, LLC, its
affiliates ("ICE Data") and/or its Third
Party Suppliers and has been licensed for
use by Compagnie Monégasque de
Banque. ICE Data and its Third Party
Suppliers accept no liability in connection
with its use. See prospectus for a full
copy of the Disclaimer.

SECTOR ALLOCATION





MATURITY ALLOCATION

■FUND (net) ■BENCHMARK

20%

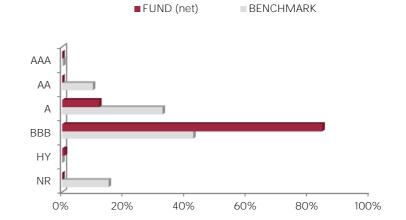
30%

40%

RATING ALLOCATION

10%

0%



20%

30%

40%

50%

RISK INDICATORS

10%

0%

>10y

7-10y

5-7y

3-5y

1-3y

0-1y

METRICS	INDICATORS		
Interest Rate Sensitivity	3,45%		
Average Rating	BBB+		
Yield	1,69%		
Fund Volatility	3,82%		
Maturity (except futures)	4,86		

TOP 10 POSITIONS OF 217

NAME	WEIGHT
NEOPOST SA	1,1%
CNP ASSURANCES	1,1%
PEUGEOT	1,0%
COMMERZBANK AG	0,9%
CRED AGRICOLE SA	0,9%
ILIAD	0,9%
LA BANQUE POSTAL	0,9%
WORLDLINE SA	0,8%
MEDIOBANCA SPA	0,8%
ACHMEA BV	0,8%
Total	9,3%

MANAGEMENT COMMENT

See French version.